





Happy Halloween!

Fill in the blanks with the words represented by the pictures.



EDU _ _ E

HTUB


ST _ _ ES



B___ING

SITE

KMARK



- 1. Fill in each square with the numbers 1, 2, or 3
- 2. Use each number exactly once in each row and column.
- 3. The small numbers in the upper left corner of each "block" (square with heavy lines) is your "target number" The math symbol next to the target number tells you which operation to use in that block.

3x		
1-	8+	

4+		1-
1-	2×	

٦	3×	1-	
		7 +	3x







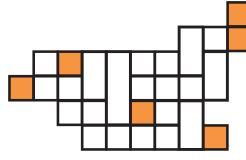









Al Gebra



Place each word in the grid. One word per row. The blanks that are taller use the same letter for each row in that column. The orange squares will reveal how you get your treats.

APPLES CARAMEL CHOCOLATE COOKIE **LICORICE TAFFY**



Chris Cross